


Online cabinetry ordering system for Cabinet Makers





# How *PRO-flatpacks* works in six easy steps

#### STEP 1

# Register to become a member

Sign up for **free** and get instant access at **pro-flatpacks.com.au** 



#### STEP 2

# Open a new job and enter project details

Enter your job from the huge range of components and customise colours, dimensions and materials.

#### STEP 3

# Generate quotes, instantly!

See pricing from the local manufacturer that will be making your job. Easily quote jobs for your clients.



#### STEP 4

## Submit projects with one click

Once your job is approved by you and your client, just hit 'submit' to get it manufactured.

#### STEP 5

# Track jobs with real time project notifications

Track the progress of your job from your computer, tablet or mobile. Receive real time updates.



#### STEP 6

#### Ready for pick-up or delivered on-site, ready to install

PRO-Flatpacks gives you the flexibility to have your job delivered directly to the site, or for you to organise pick up.

#### No fees - EVER!

Send projects in 1 click

Support local business

Access top machinery

Instant quotes

All your jobs in 1 place

Flexibility to suit you

Help desk support

# Customisable, quality cabinets with **PRO-Flatpacks**. Using brands you **know** and **trust**:

oor materials & finishes Available in a range of door types including **Acrylic** & **Melamine** OR **Non-Supply** options (cabinet carcase only).

Laminex Inspire your space polytec

StyleLite<sup>®</sup>

Hardware











# Index

BASE CABINETS	4-5
Applied Panels / Fillers	4
Open Base Units	4
Door Base Units	4
Drawer Base Units	5
Corner Base Units	5
Under Base Oven Units	5
UPPER CABINETS	6-7
Applied Panels / Fillers	6
Open Upper Units	6
Door Upper Units	6
Corner Upper Units	6
Aventos System Units	7
Rangehood Units	7
TALL CABINETS	8-11
Applied Panels / Fillers	8
Open Tall Units	8
Appliance Units	8
Door Tall Units	9
Corner Tall Units	9
Broom Units	9
Wall Oven Units	10
Fridge Units	10
Robe Units	10
Robe Drawer Units	11
PANTRY CABINETS	12-13
Applied Panels / Fillers	12
Door Pantry Units	12
Corner Pantry Units	13
BIN UNITS	14
COMPONENT	14



www.pro-flatpacks.com.au


### **Base Cabinets**

Begin your ordering from the ground up with our Base Cabinets.

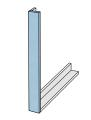
#### **Applied Panels / Fillers**



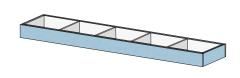




Base Filler



Base Filler Vermin Parts



Kicker Framed

#### **Open Base Units**



Open Base Carcase



Carcase Base System 3 2

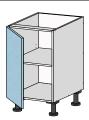


Open Base



Base Winerack

#### **Door Base Units**



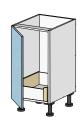
Base Door\*



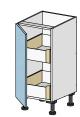
Base Pull Out



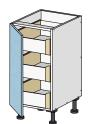
Base Pair of Doors



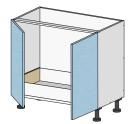
Base Standard Inner Drawer\*



Base 2 Standard Inner Drawers\*



Base 3 Standard Inner Drawers\*



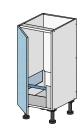
Base Pair 1 Standard Inner Drawer



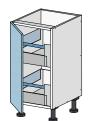
Base Pair 2 Standard Inner Drawers



Base Pair 3 Standard Inner Drawers



Base 1 Executive Inner Drawer\*



Base 2 Executive Inner Drawers\*



Base Pair 1 Executive Inner Drawer



Base Pair 2 Executive Inner Drawers



Base 3 Executive Inner Drawers\*



Base Pair 3 Executive Inner Drawers

#### **Drawer Base Units**



Base Drawers 1



Base Drawers 2



Base Drawers 3



Base Drawers 4



Base Drawers 5



Base Drawers 6



Base Door Drawer\*



Base Pair Doors Drawer



VauthSagel Oil Tray Pull Out

#### **Corner Base Units**



Base Corner\*



Base Corner Pair



Base L Shape 3 Door\*



Base L Shape\*



Base Ls 3 Drawers



Base Ls 4 Drawer



Base Return Door\*



Base Return Pair Doors



Base Wari Corner\*

#### **Under Bench Oven Units**



Base Oven



Base 600x600 Oven



Base 600x600 Oven Drawer



Base Oven 2 Drawer



Base Oven 3 Drawer

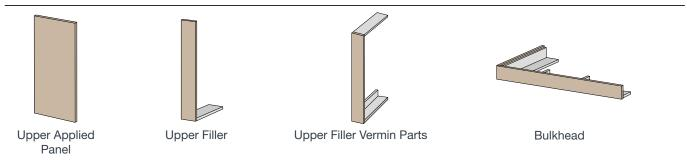


Base Microwave Drawer

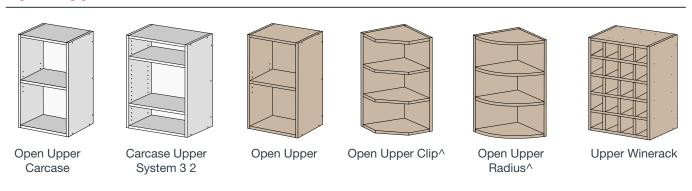
# **Upper Cabinets**

goCabinets offers a range of upper cabinets to ensure your client's storage needs are covered.

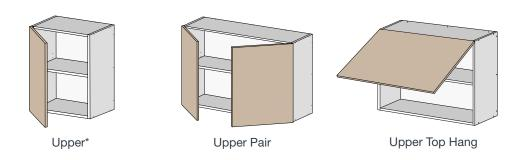
#### **Applied Panels / Fillers**



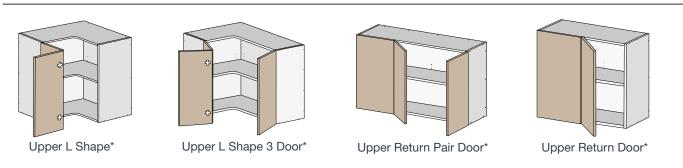
#### **Open Upper Units**



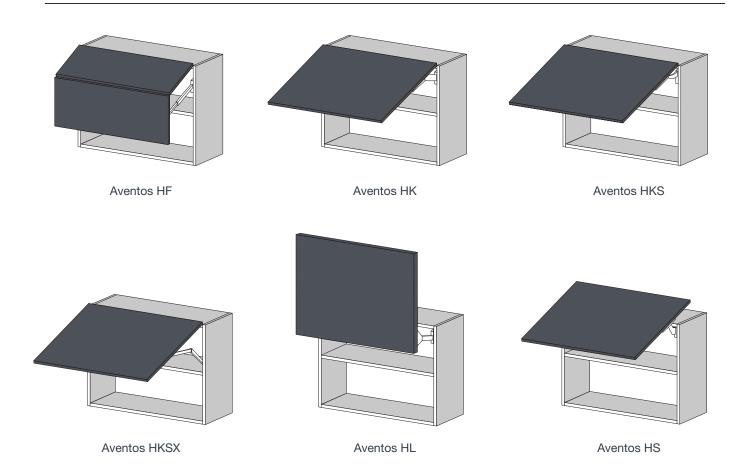
#### **Door Upper Units**



#### **Corner Upper Units**



#### **Aventos System Units**



#### **Rangehood Units**



Upper Rangehood Full Vented\*



Upper Rangehood Full Vented Pair of Doors

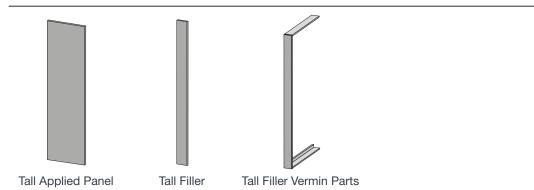


Upper Rangehood Recirculating

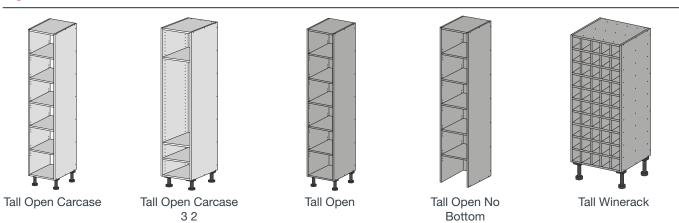
## **Tall Cabinets**

Increase the amount of storage within your client's home or office with our tall cabinets range.

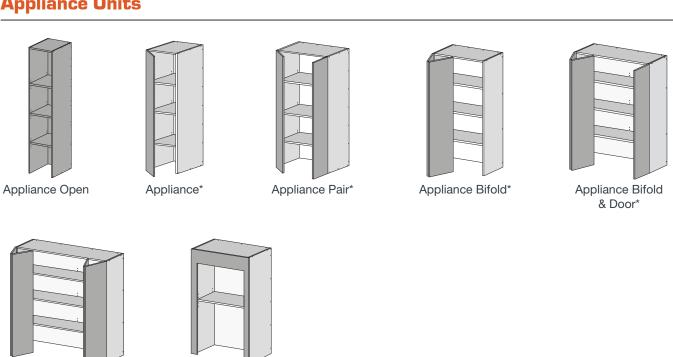
#### **Applied Panels / Fillers**



#### **Open Tall Units**



#### **Appliance Units**



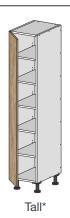
\*Available in left or right opening door configurations.

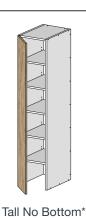
Appliance Bifold Pair

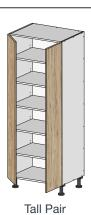
Appliance Roll Up Door

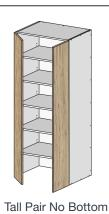
#### **Door Tall Units**







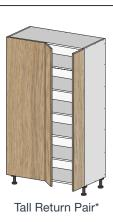




#### **Corner Tall Units**




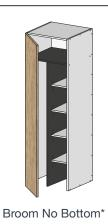


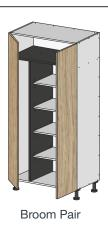


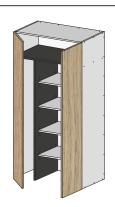


#### **Broom Units**

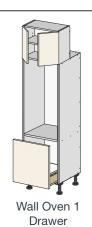


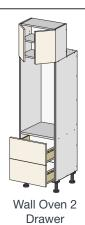


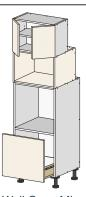


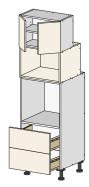


#### **Wall Oven Units**





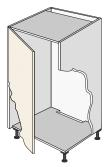




Wall Oven Micro 1 Drawer

Wall Oven Micro 2 Drawer

#### Fridge Units

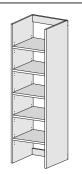




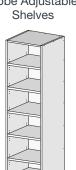
Generic Fridge\*

Generic Fridge Split Door\*

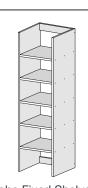
#### **Robe Units**



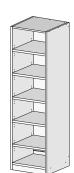
Robe Adjustable Shelves



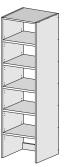
Robe Shelves Plus Back, Top and Bottom



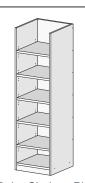
Robe Fixed Shelves



Robe Shelves Plus Top and Bottom



Robe Shelves and Top



Robe Shelves Plus Back and Bottom



Robe Shelves Plus Bottom

#### **Robe Drawer Units**



Robe 2 Drawers and Shelves and Top



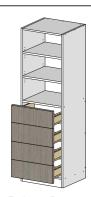
Robe 2 Drawers and Shelves and No Top



Robe 3 Drawers and Shelves and Top



Robe 3 Drawers and Shelves No Top



Robe 4 Drawers and Shelves and Top



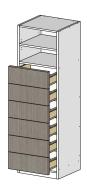
Robe 4 Drawers and Shelves No Top



Robe 5 Drawers and Shelves and Top



Robe 5 Drawers and Shelves No Top



Robe 6 Drawers and Shelves and Top



Robe 6 Drawers and Shelves No Top



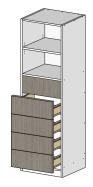
Robe 2 Inset Drawers Back Shelves and Top



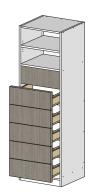
Robe 3 Inset Drawers Back Shelves and Top



Robe 4 Inset Drawers Back Shelves and Top



Robe 5 Inset Drawers Back Shelves and Top

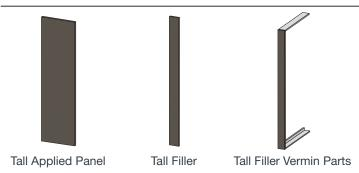


Robe 6 Inset Drawers Back Shelves and Top

# **Pantry Cabinets**

goCabinets offers a range of Pantry Cabinets to suit any kitchen shape or size.

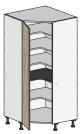
#### **Applied Panels / Fillers**



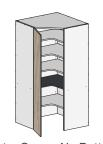


<sup>\*</sup>Available in left or right opening door configurations.

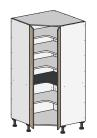
#### Corner Pantry Units#



Pantry Corner\*



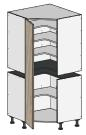
Pantry Corner No Bottom\*



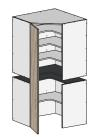
Pantry Corner Pair



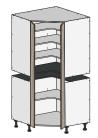
Pantry Corner Pair No Bottom



Pantry Corner 2 Part\*



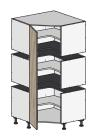
Pantry Corner 2 Part No Bottom\*



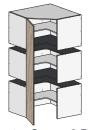
Pantry Corner 2 Part



Pantry Corner 2 Part No Bottom



Pantry Corner 3 Part\*



Pantry Corner 3 Part No Bottom\*



Pantry Corner 3 Part Pair



Pantry Corner 3 Part Pair No Bottom\*



Pantry Return\*



Pantry Return No Bottom\*



Pantry Pair Return\*



Pantry Pair Return No Bottom\*



Pantry 2 Part Return\*



Pantry 2 Part Return No Bottom\*



Pantry 2 Part Return Pair



Pantry 2 Part Return Pair No Bottom\*

## **Bin Units**

Tough pull-out bin systems in a variety of sizes, with or without utility drawer. Includes carcase.



Base Bin WBPB4560 with Inner Drawer



Base Bin WBPB4564



Base Bin WBPB5040 with Inner Drawer



Base Bin WBPB5064




Base Bin WBPB6060 with Inner Drawer



Base Bin WBPB6084

# **Component**



Panel Adjustable Holes



Door



U Shape Shelf



Manual Panel Interior



L shape panel




Key Shape Panel



KickLength



Manual Panel Exterior



Inner Drawer Components



KickLength Brushed Aluminium



KickLength Brushed Stainless





PRO-Flatpacks is a FREE ordering system that allows trade professionals to quote and order cabinets in real time. In one click, send your orders direct to your local hand selected CNC manufacturer. Projects can be picked up or delivered on-site, cut-to-size and ready to install. Become a member and discover how PRO-Flatpacks will streamline your business.





www.pro-flatpacks.com.au 0438 650 059